

CITY OF NOVI ECONOMIC DEVELOPMENT investnovi.org

ANNUAL REPORT 2023-24















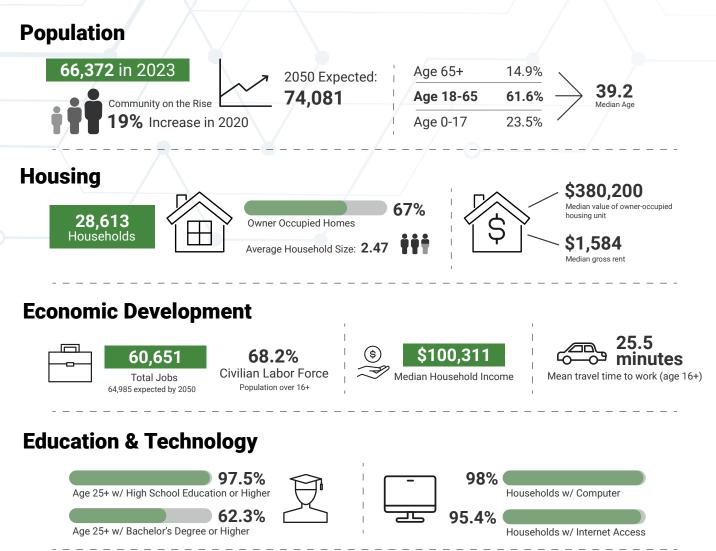








DEMOGRAPHICS



CONSTRUCTION & DEVELOPMENT

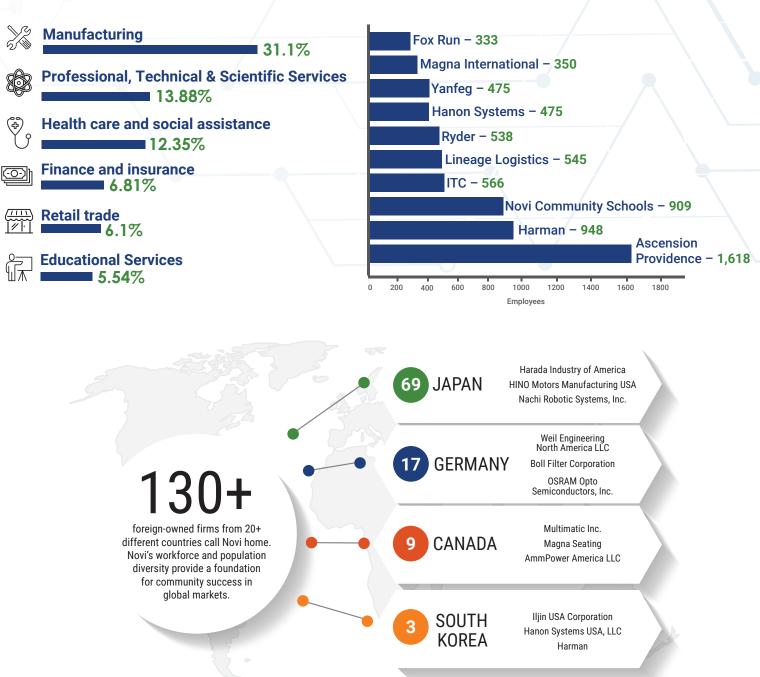
	2023 Valuation		
Residential Construction Values	\$20,376,156	181,166 sq. ft.	
Commercial Construction Values	\$82,019,128	Total renovated commerc	
Total Construction Valuation	\$102,395,284	square feet	

2023 Projects with Highest Valuation

Project Name	Extra Space Self Storage	Ascension Providence Hospital Renovations	Fox Run Village Renovations	Hanon Systems USA Expansion	Our Next Energy Expansion	Novi Town Center Renovation
Valuation	\$14,240,363	\$5,764,942	\$5,450,000	\$3,476,903	\$2,500,000	\$2,000,000

EMPLOYMENT

Novi Employment Sector 2023



Novi Top Ten Employers

Today, over 3,000 businesses are located in Novi, including more than 130 foreign-owned firms from 20+ different countries. The City's ability to embrace diversity draws international companies and families to the area, empowering business and community life. With over 3,000 Japanese residents, Novi is home to the largest Japanese population in Michigan. Novi and Oakland County jointly support long-held plans to develop the \$50 million Sakura Novi mixed use development.

2023-24 ANNUAL REPORT

Economic Development Corporation (EDC)

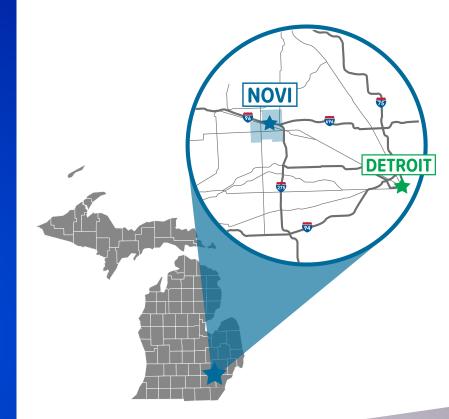
Michael Watza – Chair Cynthia Grubbs Chester Roaden Victor Cardenas Charles Boulard Rob Petty Julie Maday John Samulak (Vacancy)

City of Novi Economic Development Team

Victor Cardenas Danielle Mahoney Sheryl Walsh-Molloy Charles Boulard Barb McBeth Lisa Higgins Damon Parnell

Novi City Council

Mayor Justin Fischer Mayor Pro Tem Laura Marie Casey Dave Staudt Brian Smith Ericka Thomas Matt Heintz Priya Gurumurthy







CITY OF NOVI ECONOMIC DEVELOPMENT investnovi.org